

Evicted in Oregon

Lane County Eviction Profile

2022-2023

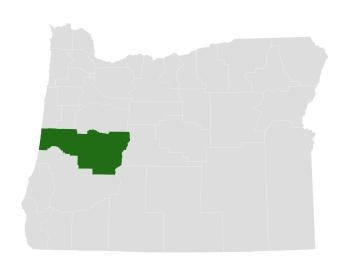


TABLE OF CONTENTS

LANE COUNTY AT A GLANCE	1
RENTING IN LANE COUNTY	2
EVICTION COURT IN LANE COUNTY	3
EVICTION COURT PROCEDURAL PATHS	3
EVICTION BY THE NUMBERS	4
ENDNOTES	6
EVICTED IN OREGON	6

LANE COUNTY AT A GLANCE

Population: 383,189

Oregon: 4,246,155

Median Age: 40.5

Oregon: 40.1

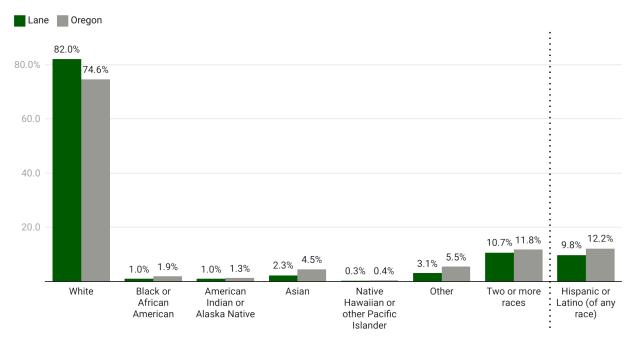
Poverty Rate: 14.3%

Oregon: 12.2%

Median Household Income: \$61,712

Oregon: \$71,562

Race and Ethnicity:



Source: US Census Bureau, American Community Survey 2021 • Created with Datawrapper

RENTING IN LANE COUNTY

Renter Occupied Units: 62,640 (39% of all occupied units)

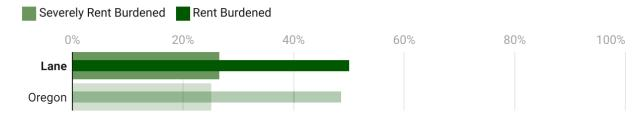
Oregon: 616,569 (37% of all occupied units)

Median Rent: \$1,131 **Oregon:** \$1,282¹

Affordability:

50.2% of Lane renters (32,034 households) are **rent-burdened**, meaning they spend **30**% **or more of their income on rent**

26.7% of Lane renters (17,013 households) - over half of all rent burdened households - are *severely* rent-burdened, meaning they spend **50**% or more of their income on rent²



Source: Housing Needs Assessment Report, Housing Solutions Lab at NYU Furman Center • Created with Datawrapper

Point-in-Time Homeless Count (2023):

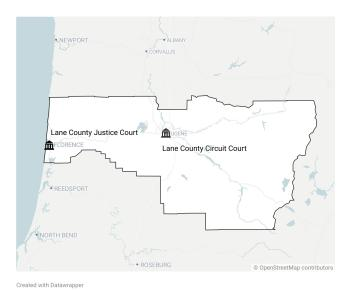
2,824 people

2,110 unsheltered

640 in shelter

74 in transitional housing³

EVICTION COURT IN LANE COUNTY



Lane County processes evictions through both the Lane County Circuit Court and the Lane County Justice Court. The court data in this report represents eviction cases filed in the Lane County Circuit Court only.

Lane County Circuit Court 125 E 8th Ave Eugene, OR 97401

Lane County Justice Court 900 Greenwood St. Florence, OR 97439

EVICTION COURT PROCEDURAL PATHS

For every eviction complaint filed in Oregon, a first appearance will be scheduled and a final judgment will be issued. The case begins at the first appearance hearing and is disposed of at that hearing, through an agreement, or at trial.

1. Concluded at First Appearance

A judge issues a final judgment at the first appearance hearing. Includes default judgments of eviction (when a tenant misses a court appearance) and dismissals requested by the plaintiff.

2. Stipulated Agreement is Reached

A stipulated agreement is a court-enforced agreement between the tenant and the landlord. Common terms include a payment plan, a move-out date, and/or changes in behavior. The case may remain open until a final judgment of dismissal or eviction is issued.

First Appearance Stipulated agreement Trial Noncompliance Final Judgment

3. Goes to trial

Trials are where a judge hears and considers evidence and testimony regarding the complaint and defenses from the tenant. At the conclusion of the trial, a final judgment-either a dismissal or a judgment of eviction-is issued.

EVICTION BY THE NUMBERS

All data from this section—with the exception of the causes listed on eviction notices—were drawn from Oregon Judicial Department court records. Data tables were generated in February 2024. You can find the most recent eviction data on Evicted in Oregon's website.

Eviction Filings

2022

	Lane	Oregon
Cases filed	1,642	18,812
Cases filed per 100 rental units	2.6	3.1

2023

	Lane	Oregon
Cases Filed	2,041	22,470
Cases filed per 100 rental units	3.2	3.7

2023

Causes Listed on Eviction Notice⁴

Data on the causes listed on eviction notices is provided by the Oregon Law Center.

		1

	Lane	Oregon
Nonpayment	68% (1,117)	75% (14,132)
No cause	5% (77)	3% (581)
For cause	19% (314)	15% (2,868)
Landlord reason	3% (51)	3% (480)
Tenant notice	2% (32)	1% (239)
Others	3% (51)	3% (512)

	Lane	Oregon
Nonpayment	78% (1,589)	81% (18,257)
No cause	3% (57)	2% (539)
For cause	13% (266)	10% (2,278)
Landlord reason	1% (16)	1% (220)
Tenant notice	2% (32)	1% (206)
Others	4% (81)	4% (970)

Eviction Cases with a First Appearance Hearing

2022 2023

	Lane	Oregon
Cases with first appearance hearing	1,639	18,738

	Lane	Oregon
Cases with first appearance hearing	2,036	22,436

Percentages shown in the tables below are calculated based on cases that have had a first appearance hearing.

Legal Representation in Landlord-Tenant Court⁵

2022 2023

	Lane	Oregon
Landlord has a lawyer or agent	41%	54%
Tenant has a lawyer	7%	9%

	Lane	Oregon
Landlord has a lawyer or agent	44%	57%
Tenant has a lawyer	5%	6%

Eviction Case Outcomes

Outcome data below is organized based on the year cases were filed (not the year cases received a judgment).

> 2022 2023

	Lane	Oregon
Eviction judgment	44% (714)	36% (6,723)
Dismissed	56% (912)	61% (11,486)
Final outcome unknown	1% (13)	3% (529)

	Lane	Oregon
Eviction judgment	32% (652)	27% (6,161)
Dismissed	52% (1,066)	55% (12,359)
Final outcome unknown	16% (318)	17% (3,916)



ENDNOTES

- 1. US Census Bureau, American Communities Survey 2021
- 2. Housing Needs Assessment, Housing Solutions Lab at NYU Furman Center
- 3. Lane County, 2023 PIT Count Data
- 4. For an explanation of the different types of causes listed in termination notices, see https://www.evictedinoregon.com/causes-listed-on-notices-of-termination.
- 5. For the latest data on legal representation rates in eviction court, see https://www.evictedinoregon.com/disparity-in-legal-representation.

EVICTED IN OREGON

RESEARCH TEAM

Portland State's Evicted in Oregon research team includes: Dr. Lisa K. Bates, Colleen Carroll, Dr. Alex Farrington, Azad Amir-Ghassemi, Dr. Yi Wang, Jacen Greene, Minji Cho, Natalie Cholula, and Andrew Lindstrom. Court observation data is collected by community court observers. Court case data is coded by attorneys at Oregon Law Center, and their support for legal interpretation is invaluable. Any errors of interpretation or analysis in this report should be attributed solely to its author.

CONTRIBUTOR ROLES

Lisa K. Bates: Conceptualization, methodology, investigation, resources, data curation, writing (review and editing), visualization, supervision, project administration, funding acquisition **Alex Farrington:** Conceptualization, investigation, data curation, writing (original draft), visualization, project administration

Colleen Carroll: Conceptualization, methodology, formal analysis, investigation, data curation, writing (review and editing), visualization, project administration

Azad Amir-Ghassemi: Conceptualization, methodology, formal analysis, investigation, data curation, project administration

Jacen Greene: Writing (review and editing), visualization, supervision, project administration

Minji Cho: Investigation, data curation, formal analysis

Andrew Lindstrom: Investigation, data curation, formal analysis

Marisa Zapata: Funding acquisition

REPORT CONTACT

Alex Farrington, Ph.D. <u>afarr2@pdx.edu</u>
Research Associate, Toulan School of Urban Studies and Planning
Portland State University

MORE INFORMATION

For more information about the eviction process, the latest statewide and county-level eviction data, and more visit <u>evictedinoregon.com</u>.

© 2023 Portland State University

Prepared by

Portland State University - Evicted in Oregon

Evicted in Oregon is a research project interested in understanding how evictions happen, for the purpose of eliminating them.

Web: www.evictedinoregon.com/

Email: evicted@pdx.edu